
Facilities Planning & Development Department




Measure T and N Bonds
March 2021 - February 2022



SAN BERNARDINO CITY

UNIFIED SCHOOL DISTRICT

Making Hope Happen





CONTENTS

Bond Overview	4
Proposition 39 Requirements	4
Citizens' Oversight Committee	5
Summary of COC Agendas and Activities	6
Summary of Bond Expenditures	6 - 9
Summary of Bond Issuances and Audit Report	10
California Constitution Statutory Requirements	11
COC Statement of District Compliance	11



On March 2, 2004, the voters of the San Bernardino City Unified School District approved Measure T by a yes vote of 61.4%. Measure T provides for capital facilities bonds in the amount of \$140 million. The bond language requires the establishment of a Citizens' Oversight Committee (COC). Measure T Bond projects include: building new neighborhood elementary, middle, and high schools and facilities; repairs, upgrades, expansions and modernizations of existing schools and facilities; and paying off existing capital facility lease obligations to reduce costs and save money. Bond funds will be used in conjunction with available State bond funding to maximize the number of projects that can be accomplished. Projects are prioritized as State and Bond funds become available to use.

On November 6, 2012, voters passed Bond Measure N - the San Bernardino City Unified School District Student Safety and School Repair Measure. Measure N provides bonds in the amount of \$250 million and passed overwhelmingly with 71.4% of the vote. To date, Measure N has provided new school police vehicles, printing services technology and equipment, improved lighting for Creative Before-and After Programs for Success (CAPS), construction projects, security and surveillance systems, Community Day School, Athletic Complex Upgrades, Indian Springs Sports Complex, the purchase of the Professional Development Center and the installation of new digital marquees and playgrounds.

Proposition 39 Requirements

Proposition 39 makes both constitutional and statutory changes to the current laws governing school facilities funding in California. Proposition 39 requirements include the following:

- Property tax maximum is \$60.00 per \$100,000 in assessed valuation
- A list of projects must be provided to the voters in the ballot measure
- A Citizens' Oversight Committee must be established and operational
- An annual report from the COC to the Board
- Annual financial audit
- Annual performance audit
- The membership of the COC must include at least five members of the following categories: parent, parent/member of PTA/PTO, business representative, member of a senior citizen organization, and member of a bona fide taxpayer organization
- A website of the COC must be maintained

Indian Springs HS

CITIZENS' OVERSIGHT COMMITTEE

The San Bernardino City Unified School District Measure T-2004 Proposition 39 Bonds Citizens' Oversight Committee is legally charged under Education Code Sections 15278, 15280, 15282, and the California Constitution, Article 13A, Section 1, with direct taxpayer review of the Bond measure endorsed by the voters and with informing the public about the expenditures of the Bond proceeds to ensure that the spending decisions made by elected officials conform with that measure. The committee is not granted any powers to determine how bond proceeds are spent. In September of 2013 the Committee updated their by laws to allow for the oversight of the 2012 Measure N Bonds.

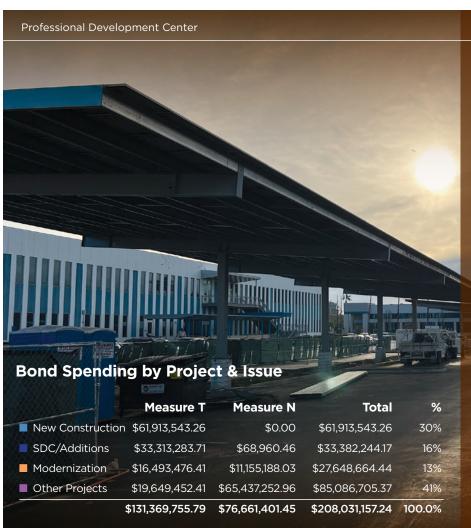
The Citizens' Oversight Committee is charged with the following purposes under Proposition 39:

- To verify that projects funded with bond proceeds were permitted under the projects list submitted to voters (or available to voters if not reprinted in the Voter Handbook) at the time of election.
- 2. To review the annual financial audit and performance audit maintained under Proposition 39.
- 3. To review the annual list of deferred maintenance projects.
- 4. To conduct on-site inspections of projects to verify performance of contractors on an as needed basis.
- 5. To request that the District provide information on cost saving methods of design or construction that relate to any of the proposed projects.
- 6. To publicize the results of the findings of the Committee in order to inform the public of the status of the bonds and the proposed projects.
- 7. To evaluate the applicability of "reusable" designs for schools financed with Bond proceeds.

After an application process, Citizens' Oversight Committee members are appointed by the Board. Since inception of the Citizens' Oversight Committee in September 2004, the following community members have served:

or the onligens oversight comm	intece in ocpterioci 200 i, e	ine removing community me	mibers mave served.
Current Members	Representing	Membership Term	Current Position
Kevin Gilbreth	At- Large	11/16/21 - 11/30/23	Committee Chair
Jayne Zylman	Tax Payer Organization	11/16/21 - 11/30/23	Vice - Chair
Melania Romero	Parent	10/19/21 - 10/31/23	Member
Tim King	At- Large	1/19/21 - 1/31/23	Member
Keith Zylman	AT-Large	11/16/21 - 11/30/23	Member
Vacant	Senior Citizen		Vacant
Vacant	Business Community		Vacant
Vacant	Business Community		Vacant
Vacant	Parent/Active Parent		Vacant
Past Members	Representing	Membership Term	Position
Amanda Jacobs	Parent	Jan. 2013 - June 2016	Past Memer
Ben Parra	Business Community	Sept. 2004 - Aug. 2005	Past Member
Carl Clemons	At-large	Sept. 2004 - Aug. 2008	Past Vice Chair
Cynthia Barrow	Parent	Sept. 2008 - Sept. 2012	Past Member
David Justice	Business Community	May 2008 - May 2012	Past Vice Chair
Denise Benton	At-large	Mar. 2011 - Mar. 2015	Past Vice Chair
Eula Mills	Senior Citizen	Jan. 2013 - Sept. 2020	Member
Gilbert Vanegas	Senior Citizen	Sept. 2016 - July 2017	Past Member
Glenda Rice	PTA Member	Jan. 2013 - June 2013	Past Committee Chair
Gloria Mazzola	At-large	Sept. 2004 - Aug. 2006	Past Chair
James Stark	At-large	Jan. 2013 - Sept. 2020	Member
Jane Sneddon	Business Community	Jan. 2013 - Sept. 2018	Past Committee Chair
J. Pat Ferraris	Business Community	Sept. 2005 - Mar. 2008	Past Vice Chair
Lou Pellini	Taxpayer Organization	Sept. 2004 - Aug. 2005	Past Member
Margaret Hill	Senior Citizen	Sept. 2004 - Aug. 2008	Past Chair
Maria Dolores Ochoa	At-large	Aug. 2008 - Sept. 2012	Past Member
Marilyn Patterson	Taxpayer Organization	June 2011 - June 2015	Past Chair
Marion Vassilakos	Taxpayer Organization	Mar. 2007 - Mar. 2011	Past Member
Martha Rendon	Parent/PTA Member	June 2014 - June 2016	Past Member
Martin Romeo	Business Community	Sept. 2008 - Sept. 2012	Past Member
Michael A. Brown	At-large	Sept. 2016 - Sept. 2020	Member
Miguel McQueen	Business Community	Feb. 1019 - Oct. 2019	Past Member
Nyutosia Cade Cornish	Parent/Active Parent	Sept. 2016 - Sept. 2020	Co-Chair
Ralph Knox	Senior Citizen	Sept. 2008 - Sept. 2012	Past Member
Robbi Brunk	At-large	Sept. 2004 - Aug. 2008	Past Chair, Vice Chair
Ron Coats	Business Community	Sept. 2004 - Aug. 2008	Past Member
Ronald Coats	Business Community	Jan. 2013 - Sept. 2018	Past Committee Co-Chair
Sheri Hundley	Parent/PTA Member	Sept. 2008 - Sept. 2012	Past Chair
Soledad Castillo	Parent/PTA Member	Sept. 2004 - Aug. 2008	Past Member
Soledad Castillo Teresa Alba	Parent/PTA Member Parent	Sept. 2004 - Aug. 2008 Sept. 2004 - Aug. 2008	Past Member Past Member
Teresa Alba	Parent	Sept. 2004 - Aug. 2008	Past Member

*Board approved 1/19/21 5



Summary of COC Activities

March 10, 2021

- Approval of Minutes Minutes from October 7th 2020 & January 27th 2021
- June 30th 2020 Annual Financial & Performance Audit Building Fund (Measure T and N)
- Citizens Oversight Committee Bond Report (October 2019 - September 2020) - Presentation
- Annual Report (July 2019 June 2020)
 Presentation

July 2021

Meeting Cancelled

November 17th 2021

- · Introduction of New Members
- · Election of Officers
- Citizens Oversight Committee Roles/ Responsibilities
- SBCUSD Current Bond Program Overview
- Discuss Future Facilities Needs
- Tour of Pacific High School Projects (Pacific HS Modernization, CTE- Diesel Technology & New Administration Buildings)

January 19, 2022

 January 19th in person Meeting Cancelled due to COVID-19

Summary of Bond Expenditures

ID	STATE PROJECT APPLICATION # PROJECT NAME	Measure T Expenditures	Measure N Expenditures	TOTAL Expenditures As of2/28/21
	onstruction Projects			7.5 5.2, 25, 2.
C03	ANTON ES #45 - New Campus	\$5,969,753.22	\$0.00	\$5,969,753.22
C01	BING WONG ES #48 - New Campus	\$16,971,100.73	\$0.00	\$16,971,100.73
C01a	BING WONG ES #48 - New Campus	\$64,897.31	\$0.00	\$64,897.31
C32	BURBANK II ES #54 - New Campus	\$65,662.00	\$0.00	\$65,662.00
C79	CAPTAIN LELAND F. NORTON ES #52 - New Campus	\$3,886.00	\$0.00	\$3,886.00
C66	CHAVEZ MS - New Campus	\$1,748,381.67	\$0.00	\$1,748,381.67
C10	COL. RODRIGUEZ PREP ACADEMY ES #47 - New Campus	\$10,989,690.49	\$0.00	\$10,989,690.49
C67 & C5	59 CURTIS MS & SDC - New Campus	\$14,967,971.22	\$0.00	\$14,967,971.22
C76	DR. MILDRED D. HENRY ES #49 - New Campus	\$10,407.02	\$0.00	\$10,407.02
C80	GEORGE BROWN JR. ES #53 - New Campus	\$36,996.74	\$0.00	\$36,996.74
C78	GRACIANO GOMEZ ES #51 - New Campus	\$125,256.92	\$0.00	\$125,256.92
C81	H. FRANK DOMINGUEZ ES #54 - New Campus	\$1,715,326.70	\$0.00	\$1,715,326.70
C82	INDIAN SPRINGS HS #8 - New Campus	\$246,966.98	\$0.00	\$246,966.98
C02	JONES ES #46 - New Campus	\$8,195,677.46	\$0.00	\$8,195,677.46
C65	LINCOLN II No. ES #44 - New Campus	\$27,900.00	\$0.00	\$27,900.00
C07	LINCOLN II So. ES #52 - New Campus	\$265,587.62	\$0.00	\$265,587.62
C09	MIDDLE COLLEGE HS - New Campus	\$157,909.33	\$0.00	\$157,909.33
C69	MUSCOY MS #10 - New Campus	\$30,061.70	\$0.00	\$30,061.70
C84	PAAKUMA' K-8 #56 - New Campus	\$88,166.41	\$0.00	\$88,166.41
C04	ROOSEVELT II ES #49 - New Campus	\$86,503.85	\$0.00	\$86,503.85
C26	WILSON II ES #53 - New Campus	\$145,439.89	\$0.00	\$145,439.89
	New Construction Projects Subtotals	\$61,913,543.26	\$0.00	\$61,913,543.26

ID	STATE PROJECT APPLICATION # PROJECT NAME	Measure T Expenditures	Measure N Expenditures	
SDC/A	dditions Projects			
C45	ARROWVIEW MS - SDC Addition	\$971,302.18	\$0.00	\$971,302.18
C68	ARROYO VALLEY HS - Classroom Addtn	\$3,272,335.12	\$0.00	\$3,272,335.12
C37	BARTON ES - SDC Addition	\$1,276,638.97	\$0.00	\$1,276,638.97
C51	BRADLEY ES - SDC Addition	\$16,048.85	\$0.00	\$16,048.85
C49	CAJON HS - SDC Addition	\$1,151,599.78	\$0.00	\$1,151,599.78
C52	CYPRESS ES - SDC Addition	\$80,126.42	\$0.00	\$80,126.42
C46	DEL VALLEJO MS - SDC Addition	\$2,031,351.70	\$0.00	\$2,031,351.70
C08	GOLDEN VALLEY MS - Admin/Lib Repl	\$173,235.00	\$0.00	\$173,235.00
C60	GOLDEN VALLEY MS - SDC Addition	\$1,124,912.26	\$0.00	\$1,124,912.26
C53	HILLSIDE ES - SDC Addition	\$7,318.62	\$0.00	\$7,318.62
C40	HUNT ES - SDC Addition	\$2,359.36	\$0.00	\$2,359.36
C47	KING MS - SDC Addition	\$1,336,566.58	\$0.00	\$1,336,566.58
C98	LANKERSHIM ES - Addition	\$2,630,136.67	\$0.00	\$2,630,136.67
C100	LANKERSHIM ES - SDC Addition	\$828,448.12	\$0.00	\$828,448.12
C99	LYTLE CREEK ES - Addition	\$2,231,452.79	\$0.00	\$2,231,452.79
C102	LYTLE CREEK ES - SDC Addition	\$402,586.57	\$0.00	\$402,586.57
C95	MUSCOY MS - Addition	\$60,408.03	\$0.00	\$60,408.03
C103	MUSCOY MS - SDC Addition	\$13,437.82	\$0.00	\$13,437.82
C63	PACIFIC HS - SDC Addition	\$1,111,782.51	\$0.00	\$1,111,782.51
C56	PALM AVENUE ES - SDC Addition	\$1,144,690.27	\$0.00	\$1,144,690.27
C44	ROOSEVELT ES - SDC Addition	\$211.25	\$0.00	\$211.25
C50	SAN BERNARDINO HS - SDC Addition	\$1,228,644.10	\$0.00	\$1,228,644.10
C64	SAN GORGONIO HS - SDC Addition	\$1,389,780.13	\$0.00	\$1,389,780.13
C48	SERRANO MS - SDC Addition	\$1,491,406.10	\$0.00	\$1,491,406.10
C62	SHANDIN HILLS MS - SDC Addition	\$1,508,586.15	\$0.00	\$1,508,586.15
C96	VERMONT ES - Addition	\$4,145,233.44	\$32,057.61	\$4,177,291.05
C104	VERMONT ES - SDC Addition	\$1,210,953.14	\$2.85	\$1,210,955.99
C97	WILSON ES - Addition	\$1,899,780.35	\$19,500.00	\$1,919,280.35
C105	WILSON ES - SDC Addition	\$571,951.43	\$17,400.00	\$589,351.43
	SDC/Addition Projects Subtotals	\$33,313,283.71	\$68,960.46	33,382,244.17
Modern	ization Projects			
M05	ARROWVIEW MS - Modernization	\$818,136.60	\$0.00	\$818,136.60
M100	BARTON ES - Mod 2	\$202,133.65	\$1,531,618.65	\$1,733,752.30
M06	BARTON ES - Modernization	\$89,635.61	\$0.00	\$89,635.61
M07	BELVEDERE ES - Modernization	\$556,415.28	\$0.00	\$556,415.28
M102	BRADLEY ES - Mod 2	\$0.00	\$46,104.00	\$46,104.00
M49	BRADLEY ES - Modernization	\$394,999.44	\$0.00	\$394,999.44
M08	BURBANK ES - Modernization	\$0.00	\$0.00	\$0.00
M58	CAJON HS - Mod. Abatement	\$1,155,250.48	\$0.00	\$1,155,250.48
M09	CAJON HS - Modernization	\$1,606,090.07	\$0.00	\$1,606,090.07
M104	COLE ES - Mod 2 \$42,551.84	\$588,302.66	\$630,854.50	
M13	CURTIS MS - Modernization	\$1,047,189.24	\$0.00	\$1,047,189.24
M14	CYPRESS ES - Modernization	\$37,797.19	\$0.00	\$37,797.19
M106	DEL ROSA ES - Mod 2	\$116,976.95	\$222,886.41	\$339,863.36
M02	DEL VALLEJO MS - Modernization	\$2,412,660.96	\$0.00	\$2,412,660.96
M15	EMMERTON ES - Modernization	\$319,993.56	\$0.00	\$319,993.56
M16	FAIRFAX ES - Modernization	\$1,345.93	\$0.00	\$1,345.93
M17	GOLDEN VALLEY MS - Modernization	\$341,142.59	\$0.00	\$341,142.59
M18	HIGHLAND PACIFIC ES - Modernization	\$100,665.00	\$0.00	\$100,665.00
M110	HUNT ES - Mod 2 \$56,942.18	\$97,022.02	\$153,964.20	A77540
M20	HUNT ES - Modernization	\$735.12	\$0.00	\$735.12
M23	KIMBARK ES - Modernization	\$378,887.52	\$0.00	\$378,887.52
M24	LANKERSHIM ES - Modernization	\$2,239.82	\$0.00	\$2,239.82
M25	LINCOLN ES - Modernization	\$46,770.19	\$0.00	\$46,770.19
M26	LYTLE CREEK ES - Modernization	\$5,507.00	\$0.00	\$5,507.00
M130	ML KING MS - Mod 2	\$310,105.28	\$2,637.60	\$312,742.88
M117	MUSCOY ES - Mod 2	\$317.10	\$0.00	\$317.10

ID	STATE PROJECT APPLICATION # PROJECT NAME	Measure Expenditur		TOTAL Expenditures
Modern	ization Projects - cont.			
M28	MUSCOY ES - Modernization	\$6,795.00	\$0.00	\$6,795.00
M119	NORTH PARK ES - Mod 2	\$1,151,403.66	\$4,986,504.04	\$6,137,907.70
M31	NORTH PARK ES - Modernization	\$16,033.04	\$0.00	\$16,033.04
M120	OEHL ES - Mod 2 \$26,835.47	\$43,283.48	\$70,118.95	
M32	OEHL ES - Modernization	\$82,932.30	\$0.00	\$82,932.30
M133	PACIFIC HS - Mod 2\$2,575.50	\$1,989,119.99	\$1,991,695.49	
M47	PACIFIC HS - Modernization	\$481,614.95	\$0.00	\$481,614.95
M33	RAMONA-ALESSANDRO ES - Modernization	\$60,393.92	\$0.00	\$60,393.92
M35	RILEY ES - Modernization	\$180,185.33	\$0.00	\$180,185.33
M122	RIO VISTA ES - Mod 2	\$135,098.72	\$1,434,291.14	\$1,569,389.86
M10	SALINAS ES - Modernization	\$231,747.72	\$0.00	\$231,747.72
M51	SAN ANDREAS HS - Modernization	\$24,412.17	\$0.00	\$24,412.17
M38	SAN BERNARDINO HS - Modernization	\$1,140,613.88	\$0.00	\$1,140,613.88
M131	SERRANO MS - Mod 2	\$92,689.54	\$6,395.98	\$99,085.52
M40	SERRANO MS - Modernization	\$1,636,297.23	\$0.00	\$1,636,297.23
M132	SHANDIN HILLS MS - Mod 2	\$180,472.03	\$6,395.99	\$186,868.02
M41	SHANDIN HILLS MS - Modernization	\$218,413.51	\$0.00	\$218,413.51
M135	SIERRA HS - Mod 2 \$257,091.63	\$12,181.99	\$269,273.62	
M52	SIERRA HS - Modernization	\$19,270.60	\$0.00	\$19,270.60
M42	THOMPSON ES - Modernization	\$386,302.97	\$0.00	\$386,302.97
M128	WARM SPRINGS ES - Mod 2	\$111,080.00	\$188,444.08	\$299,524.08
M46	WARM SPRINGS ES - Modernization	\$5,049.01	\$0.00	\$5,049.01
M45	WILSON ES - Modernization	\$1,679.63	\$0.00	\$1,679.63
	Modernization Projects Subtotals	\$16,493,476.41	\$11,155,188.03	\$27,648,664.44
Other	Projects / Costs and Unallocated Revenue			
P24	ARROWVIEW MS - HVAC	\$18,423.07	\$0.00	\$18,423.07
P16	ARROWVIEW MS - 21st Century Classroom	\$35,107.73	\$0.00	\$35,107.73
P18	ARROWVIEW MS - Kitchen Remodel	\$50.00	\$0.00	\$50.00
P84	ATHLETIC COMPLEX UPGRADES	\$0.00	\$14,097,012.89	\$14,097,012.89
P206	ATHLETIC COMPLEX UPGRADES - PHASE II	\$1,521,634.62	\$4,410,810.23	\$5,932,444.85
P223	ATHLETIC COMPLEX UPGRADES - PHASE III	\$41,309.17	\$14,114.66	\$55,423.83
C35	BARTON ES - Growth Portables	\$1,500.00	\$0.00	\$1,500.00
P52 P209	BRADLEY ES - Phase II - Canopy CAJON HS - CTE \$0.00	\$0.00 \$141,868.94	\$14,679.27 \$141,868.94	\$14,679.27
P83	CAJON HS - Theatre Renovation	\$1,389,291.29	\$1,010,386.44	\$2,399,677.73
C34	CAJON HS - Growth Portables	\$96,529.48	\$0.00	\$96,529.48
P25	CAJON HS - HVAC \$16,529.68	\$0.00	\$16,529.68	400,020.10
P21	CAJON HS - Kitchen Remodel	\$6.00	\$0.00	\$6.00
	CAJON HS - Mod Savings	\$120,146.30	\$274,892.28	\$395,038.58
P57	CAPS Security Lighting	\$0.00	\$251,289.25	\$251,289.25
P80	CDS - Multiuse Room	\$1,582,332.85	\$66,223.36	\$1,648,556.21
P92	CHAVEZ MS - Portable Relocation	\$161,197.25	\$0.00	\$161,197.25
C75	CHAVEZ MS - Joint Use Gym	\$1,545,196.17	\$0.00	\$1,545,196.17
P82 P86	CID Annex Remodel \$2,000.00 CID Main Building \$0.00	\$6,370.00 \$24,168.50	\$8,370.00 \$24,168.50	
P14	COL. RODRIGUEZ PREP MS Portables	\$3,485.64	\$24,166.50	\$3,485.64
P41	COMMUNITY DAY SCHOOL	\$0.00	\$3,782,421.03	\$3,782,421.03
P19	CURTIS MS - Kitchen Remodel	\$6.00	\$0.00	\$6.00
P61	CYPRESS ES - Fascia Board	\$6,074.00	\$0.00	\$6,074.00
DMT	DEFERRED MAINTENANCE PROJECTS	\$253,356.48	\$0.00	\$253,356.48
C33	DEL VALLEJO MS - Growth Portables	\$265,330.92	\$0.00	\$265,330.92
P26	DEL VALLEJO MS - HVAC	\$50,579.46	\$0.00	\$50,579.46
n/a	DEL VALLEJO MS - HVAC Savings	\$104,266.19	\$0.00	\$104,266.19
P204	DISTRICT POLICE HEADQUARTERS	\$0.00	\$51,561.52	\$51,561.52
P85	DISTRICTWIDE MARQUEE IMPROVEMENTS	\$40,096.89	\$602,068.31	\$642,165.20
P88	DISTRICTWIDE PLAYGROUND IMPROVEMENTS	\$1,591,418.79	\$107,627.48	\$1,699,046.27
P75 P27	DSA CLOSOUT PROJECTS GOLDEN VALLEY MS - HVAC	\$209.40 \$30,342.22	\$0.00 \$0.00	\$209.40 \$30,342.22
Growth	GROWTH PROJECTS	\$30,342.22 \$68,270.45	\$0.00	\$68,270.45
0.00001		\$00,£70.40	Ψ0.00	\$ 30,£7 0.40

P63 HILLSIDE ES - Fascia Board \$3,699.00 \$0.00 P64 HUNT ES - Fhaso II \$74,929.75 \$0.00 \$74,929.75 P87 INDIAN SPRINGS HS - CANOPIES(MISC. \$0.00 \$203,912.61 \$ P70 INDIAN SPRINGS HS - CANOPIES(MISC. \$0.00 \$373,413.86 \$ P54 INDIAN SPRINGS HS - Performing Arts Center \$624,590.75 \$478,962.52 \$1, P56 INDIAN SPRINGS HS - Sports Complex \$393,882.83 \$0.00 \$357,341.86 \$1 P56 INDIAN SPRINGS HS - Sports Complex \$393,882.83 \$0.00 \$12,718.60 \$13 P55 LYTLE CREEK ES - Sport Somplex \$30,039.65 \$0.00 \$15,727.83 \$0.00 \$35,932.51 \$1 P28 ML. KING MS - HVAC \$40,039.86 \$0.00 \$35,932.51 \$1 P28 ML. KING MS - HVAC Savings \$57,544.26 \$0.00 \$18,782.66 NA M.L. KING MS - HVAC Savings \$57,544.26 \$0.00 \$18,782.66 MIN MEASURE N PROJECTS \$40,605.64 \$4705,288.24 \$4 <th>\$3,699.00 \$3,699.00 \$3,699.00 \$203,912.61 \$373,413.86 ,103,553.27 \$2,218,332.91 566,885.73 \$352,932.51 \$40,039.86 \$57,544.26 \$18,782.36 ,754,751.88 \$3,103.20</th>	\$3,699.00 \$3,699.00 \$3,699.00 \$203,912.61 \$373,413.86 ,103,553.27 \$2,218,332.91 566,885.73 \$352,932.51 \$40,039.86 \$57,544.26 \$18,782.36 ,754,751.88 \$3,103.20
P63 HILLSIDE ES - Fascia Board \$3,699.00 \$0.00 P64 HUNT ES - Fhase II \$74,929.75 \$0.00 \$74,929.75 P87 INDIAN SPRINGS HS - CANOPIES/MISC. \$0.00 \$203,912.61 \$9.00 P70 INDIAN SPRINGS HS - CANOPIES/MISC. \$0.00 \$373,413.68 \$9.50 P54 INDIAN SPRINGS HS - Performing Arts Center \$624,590.75 \$478,962.52 \$1.00 P55 INDIAN SPRINGS HS - Sports Complex \$333,982.83 \$0.00 \$352,932.51 \$9.00 P55 LYTLE CREEK ES - Sport Scomplex \$30,039.66 \$0.00 \$352,932.51 \$9.00 \$152,784.26 \$0.00 \$352,932.51 \$9.00 \$152,784.26 \$0.00 \$352,932.51 \$9.00 \$152,784.26 \$0.00 \$352,932.51 \$9.00 \$152,784.26 \$0.00 \$352,932.51 \$9.00 \$152,784.26 \$0.00 \$352,932.51 \$9.00 \$152,784.26 \$0.00 \$352,932.51 \$9.00 \$152,784.26 \$0.00 \$352,932.51 \$9.00 \$152,784.26 \$0.00 \$352,932.51 \$9.00 \$152,784.26 \$0.00<	\$3,699.00 \$3,699.00 \$203,912.61 \$373,413.86 ,103,553.27 \$,218,332.91 566,885.73 \$352,932.51 \$40,039.86 \$57,544.26 \$18,782.36 ,754,751.88
P23	\$203,912.61 \$373,413.86 ,103,553.27 \$,218,332.91 566,885.73 \$352,932.51 \$40,039.86 \$57,544.26 \$18,782.36 ,754,751.88
P87 INDIAN SPRINGS HS - CANOPIES\MISC. \$0.00 \$203,912.61 \$9.00 \$10.00	373,413.86 ,103,553.27 3,218,332.91 566,885.73 3352,932.51 540,039.86 \$57,544.26 \$18,782.36 ,754,751.88
P210 INDIAN SPRINGS HS - CTE \$0.00 \$373,413.86 \$ \$ P54 INDIAN SPRINGS HS - Performing Arts Center \$624,590.75 \$478,962.52 \$1, INDIAN SPRINGS HS - Sports Complex \$939,882.83 \$12,272,455.00 \$13 \$12,751.50 \$12,7	373,413.86 ,103,553.27 3,218,332.91 566,885.73 3352,932.51 540,039.86 \$57,544.26 \$18,782.36 ,754,751.88
P54 INDIAN SPRINGS HS - Performing Arts Center \$624,590.75 \$478,962.52 \$1, P56 INDIAN SPRINGS HS - Sports Complex \$933,882.33 \$12,278,450.08 \$15, P55 LYTLE CREEK ES - Interim Housing \$566,885.73 \$0.00 \$352,932.51 \$1, LYTLE CREEK ES - SDC Savings \$0.00 \$352,932.51 \$2, P28 ML, KING MS - HVAC \$40,039.86 \$0.00 \$352,932.51 \$3, ML, KING MS - HVAC \$40,039.86 \$0.00 \$352,932.51 \$3, ML, KING MS - HVAC \$40,039.86 \$0.00 \$352,932.51 \$3, MARSHALL ES - Phase II Canopy \$0.00 \$18,782.36 \$0.00 \$1,04,694.22 \$1,797.36 \$1,04,694.22 \$1,04,694.24 \$1,04,694.24 \$1,04,694.24 \$1,04,694.24 \$1,04,694.24 \$1,04,694.24 \$1,04,	,103,553.27 5,218,332.91 566,885.73 5352,932.51 540,039.86 \$57,544.26 \$18,782.36 ,754,751.88
P56 INDIAN SPRINGS HS - Sports Complex \$939,882.83 \$12,278,450.08 \$13 P55 LYTLE CREEK ES - Interim Housing \$566,885.73 \$0.00 \$352,932.51 \$1 P28 ML, KING MS - HVAC \$40,039.86 \$0.00 \$5 P28 ML, KING MS - HVAC \$40,039.86 \$0.00 \$5 P53 MALSHALL ES - Phase II Canopy \$0.00 \$18,782.36 MN1 MEASURE N PROJECTS \$49,463.64 \$4,705,288.24 \$4,	5,218,332.91 566,885.73 5352,932.51 540,039.86 \$57,544.26 \$18,782.36 ,754,751.88
P55 LYTLE CREEK ES - Interim Housing	566,885.73 5352,932.51 540,039.86 \$57,544.26 \$18,782.36 ,754,751.88
LYTLE CREEK ES - SDC Savings \$0.00 \$352,932.51 \$ \$ \$ \$ \$ \$ \$ \$ \$ \$ \$ \$ \$ \$ \$ \$ \$ \$ \$	5352,932.51 540,039.86 \$57,544.26 \$18,782.36 ,754,751.88
P28 M.L. KING MS - HVAC \$40,039.86 \$0.00 \$50.00 n/a M.L. KING MS - HVAC Savings \$57,544.26 \$0.00 \$18,782.36 P53 MARSHALL ES - Phase II Canopy \$0.00 \$18,782.36 MNI MEASURE N PROJECTS \$49,463.64 \$4,705,288.24 \$4,626 C66 MIDDLE COLLEGE HS - Portables/Interim Housing \$3,03.20 \$0.00 P100 MISC, MINOR PROJECTS \$26,484.31 \$1,464.08 \$2,6484.31 \$1,464.08 \$2,6484.31 \$1,464.08 \$2,6484.31 \$1,464.08 \$2,6484.31 \$1,464.08 \$2,6484.31 \$1,464.08 \$2,626.28 \$1,000 \$1,004.694.22 \$1,72.	\$40,039.86 \$57,544.26 \$18,782.36 ,754,751.88
n/a M.L. KING MS - HVAC Savings \$57,544.26 \$0.00 \$18,782.36 P53 MARSHALL ES - Phase II Canopy \$0.00 \$18,782.36 \$4,705,288.24 \$4,800.00 \$2,600.00 \$4,000.00 \$4,000.00 \$4,000.00 \$1,104,694.22 \$1,104,694.22 \$1,104,694.22 \$1,104,694.22 \$1,104,694.22 \$1,104,694.22 \$1,104,694.22 \$1,104,694.22 \$1,104,694.22 \$1,104,694.22 \$1,104,694.22 \$1,104,694.22 \$1,104,694.22 \$1,104,694.22 \$1,104,694.22 \$1,104,694.22 \$1,104,694.22	\$57,544.26 \$18,782.36 ,754,751.88
P53 MARSHALL ES - Phase II Canopy \$0.00 \$18,782.36 MN1 MEASURE N PROJECTS \$49,463.64 \$4,705,288.24 \$4,05,288.24 <td< td=""><td>\$18,782.36 ,754,751.88</td></td<>	\$18,782.36 ,754,751.88
MNI MEASURE N PROJECTS \$49,463.64 \$4,705,288.24 \$44,056,288.24 \$44,056,288.24 \$44,056,288.20 \$0.00 P100 MISC, MINOR PROJECTS \$26,484.31 \$1,464.08 \$3,000 \$1,464.08 \$3,000 \$1,464.08 \$3,000 \$1,006,094.22 \$1,000 <td>,754,751.88</td>	,754,751.88
P100 MISC. MINOR PROJECTS \$26,484.31 \$1,464.08 \$3 P96 MUSCOY ES ADMIN/LIBRARY RENOVATION \$634,955.74 \$0.00 \$1,04,694.22 \$1,7 P88 NETWORKING UPGRADES \$187,552.00 \$1,04,694.22 \$1,7 P97 NORTH PARK ES - PHASE I \$187,552.00 \$1,034,125.71 \$1 P65 NORTH VERDEMONT ES - Fascia Board \$3,699.00 \$0.00 \$0.00 P59 ORG PORTABLE REMOVAL \$230,376.62 \$28,100.37 \$2 P10 PACIFIC HS - 2lst Century Classroom Other \$18,243.27 \$0.00 \$118,283.25 \$0 P211 PACIFIC HS - 1 Es - 1 Echnology CTE \$7,252.00 \$1,369,623.10 \$1 P203 PACIFIC HS - Diesel Technology CTE \$7,252.00 \$1,369,623.10 \$1 P29 PACIFIC HS - HVAC \$26,965.88 \$0.00 \$26,965.88 \$0 P11 PACIFIC HS - WAC \$26,965.88 \$0.00 \$22,965.63 \$3 P09 PALM AVENUE ES - Lunch Shelter \$6,1482.07 \$0.00 P09 PALM AS - SDC Saving	\$3.103.20
P96 MUSCOY ES ADMIN/LIBRARY RENOVATION \$634,955.74 \$0.00 \$1104,694.22 \$1,797 P88 NETWORKING UPGRADES \$187,552.00 \$1,104,694.22 \$1,797 P97 NORTH PARK ES - PHASE I \$187,552.00 \$1,034,125.71 \$1,795 P65 NORTH VERDEMONT ES - Fascia Board \$3,699.00 \$0.00 P59 ORG PORTABLE REMOVAL \$230,376.62 \$28,100.37 \$2,790 P16 PACIFIC HS - 21st Century Classroom Other \$18,243.27 \$0.00 \$118,283.25 \$2,700 \$1,369,623.10 \$1,7252.00 \$1,369,623.10 \$1,7252.00 \$1,369,623.10 \$1,7252.00 \$1,369,623.10 \$1,7252.00 \$1,369,623.10 \$1,7252.00 \$1,369,623.10 \$1,7252.00 \$1,369,623.10 \$1,7252.00 \$1,369,623.10 \$1,7252.00 \$1,369,623.10 \$1,7252.00 \$1,369,623.10 \$1,7252.00 \$1,369,623.10 \$1,7252.00 \$1,369,623.10 \$1,7252.00 \$1,369,623.10 \$1,7252.00 \$1,369,623.10 \$1,7252.00 \$1,369,623.10 \$1,7252.00 \$1,369,623.10 \$1,7252.00 \$1,369,623.10 \$1,369,623.10 \$1,7252.0	T - ,
P88 NETWORKING UPGRADES \$0.00 \$1,104,694.22 \$1,797 P97 NORTH PARK ES - PHASE I \$187,552.00 \$1,034,125.71 \$ P65 NORTH VERDEMONT ES - Fascia Board \$3,699.00 \$0.00 P59 ORG PORTABLE REMOVAL \$230,376.62 \$28,100.37 \$2 P16 PACIFIC HS - 21st Century Classroom Other \$18,243.27 \$0.00 \$118,283.25 \$2 P201 PACIFIC HS - Administration \$0.00 \$118,283.25 \$3 P203 PACIFIC HS - Diesel Technology CTE \$7,252.00 \$1,369,623.10 \$1 P29 PACIFIC HS - HVAC \$26,965.88 \$0.00 \$26,965.88 \$1 P11 PACIFIC HS - Mod Savings \$408,782.04 \$327,660.38 \$7 P09 PALM AVENUE ES - Lunch Shelter \$64,182.07 \$0.00 n/a PALM ES - SDC Savings \$0.00 \$25,944.00 \$8 P201 PARENT RESOURCE CENTER \$0.00 \$2,425,625.69 \$2,4 P70 PROFESSIONAL DEVELOPMENT CENTER \$2,756,939.26 \$3,	\$27,948.39
P97 NORTH PARK ES - PHASE I \$187,552.00 \$1,034,125.71 \$ P65 NORTH VERDEMONT ES - Fascia Board \$3,699.00 \$0.00 P59 ORG PORTABLE REMOVAL \$230,376.62 \$28,100.37 \$2 P16 PACIFIC HS - 21st Century Classroom Other \$18,243.27 \$0.00 \$2 P211 PACIFIC HS - Administration \$0.00 \$118,283.25 \$ P203 PACIFIC HS - Diesel Technology CTE \$7,252.00 \$1,369,623.10 \$1 P29 PACIFIC HS - HVAC \$26,965.88 \$0.00 \$26,965.88 P11 PACIFIC HS - Kitchen Remodel \$9,193.83 \$0.00 P201 PALM S, Kitchen Remodel \$9,193.83 \$0.00 P09 PALM AVENUE ES - Lunch Shelter \$64,182.07 \$0.00 n/a PALM ES - SDC Savings \$0.00 \$25,944.00 \$ P201 PARENT RESOURCE CENTER \$0.00 \$2,425,625.69 \$2,4 P70 PROFESSIONAL DEVELOPMENT CENTER \$1,902,500.85 \$3,828,821.01 \$6,1 n/a PROGRAM CONTRACTS	634,955.74
P65 NORTH VERDEMONT ES - Fascia Board \$3,699.00 \$0.00 P59 ORG PORTABLE REMOVAL \$230,376.62 \$28,100.37 \$2 P16 PACIFIC HS - 21st Century Classroom Other \$18,243.27 \$0.00 \$118,283.25 \$ P211 PACIFIC HS - Administration \$0.00 \$118,283.25 \$ \$ P203 PACIFIC HS - Diesel Technology CTE \$7,252.00 \$1,369,623.10 \$1, P29 PACIFIC HS - HVAC \$26,965.88 \$0.00 \$26,965.88 P11 PACIFIC HS - Kitchen Remodel \$9,193.83 \$0.00 PACIFIC HS - Mod Savings \$408,782.04 \$327,660.38 \$7 P09 PALM AVENUE ES - Lunch Shelter \$64,182.07 \$0.00 \$25,944.00 \$ P201 PARENT RESOURCE CENTER \$0.00 \$22,425,625.69 \$2,4 P70 PROFESSIONAL DEVELOPMENT CENTER \$1,902,500.85 \$2,642,216.92 \$4 P30 RICHARDSON PREP - HVAC \$75,404.03 \$0.00 \$ P74 RICHARDSON PREP HS - Lunch Shelter \$174,112.97 <td>104,694.22</td>	104,694.22
P59 ORG PORTABLE REMOVAL \$230,376.62 \$28,100.37 \$27,100 P16 PACIFIC HS - 21st Century Classroom Other \$18,243.27 \$0.00 \$18,283.25 \$28,100.37 \$27,252.00 \$1,369,623.10 \$1,200.00 \$1,283.25 \$2,200.00 \$1,369,623.10 \$1,200.00 \$1,269,623.10 \$1,200.00 \$1,369,623.10 \$1,200.00 \$1,269,623.10 \$1,200.00 \$1,269,625.88 \$1,200.00 \$26,965.88 \$1,200.00 \$26,965.88 \$1,200.00 \$26,965.88 \$1,200.00 \$26,965.88 \$1,200.00 \$26,965.88 \$1,200.00 \$26,965.88 \$1,200.00 \$26,965.88 \$1,200.00 \$26,965.88 \$1,200.00 \$26,965.88 \$1,200.00 \$26,965.88 \$1,200.00 \$26,965.88 \$1,200.00 \$26,965.88 \$1,200.00 \$27,660.38 \$1,200.00 \$27,660.38 \$1,200.00 \$27,660.38 \$1,200.00 \$27,660.38 \$1,200.00 \$27,660.38 \$1,200.00 \$27,660.38 \$1,200.00 \$27,660.38 \$1,200.00 \$27,600.38 \$1,200.00 \$27,600.38 \$1,200.00 \$27,600.38 \$2,200.00 \$27,600.30 \$27,600.	1,221,677.71
P16 PACIFIC HS - 21st Century Classroom Other \$18,243.27 \$0.00 P211 PACIFIC HS - Administration \$0.00 \$118,283.25 \$3 P203 PACIFIC HS - Diesel Technology CTE \$7,252.00 \$1,369,623.10 \$1, P29 PACIFIC HS - HVAC \$26,965.88 \$0.00 \$26,965.88 P11 PACIFIC HS - Kitchen Remodel \$9,193.83 \$0.00 PACIFIC HS - Mod Savings \$408,782.04 \$327,660.38 \$7 P09 PALM AVENUE ES - Lunch Shelter \$64,182.07 \$0.00 n/a PALM ES - SDC Savings \$0.00 \$25,944.00 \$ P201 PARENT RESOURCE CENTER \$0.00 \$2,425,625.69 \$2,4 P70 PROFESSIONAL DEVELOPMENT CENTER \$2,756,939.26 \$3,828,821.01 \$6,9 n/a PROGRAM CONTRACTS \$1,902,500.85 \$2,642,216.92 \$4 P30 RICHARDSON PREP - HVAC \$75,404.03 \$0.00 \$2 P73 RICHARDSON PREP HS - Lunch Shelter \$174,112.97 \$0.00 P66 RIO VISTA ES - Fascia Board	\$3,699.00
P211 PACIFIC HS - Administration \$0.00 \$118,283.25 \$28,25 P203 PACIFIC HS - Diesel Technology CTE \$7,252.00 \$1,369,623.10 \$1,209,203.10 P29 PACIFIC HS - HVAC \$26,965.88 \$0.00 \$26,965.88 P11 PACIFIC HS - Kitchen Remodel \$9,193.83 \$0.00 PACIFIC HS - Mod Savings \$408,782.04 \$327,660.38 \$7 P09 PALM AVENUE ES - Lunch Shelter \$64,182.07 \$0.00 n/a PALM ES - SDC Savings \$0.00 \$25,944.00 \$ P201 PARENT RESOURCE CENTER \$0.00 \$2,425,625.69 \$2,4 P70 PROFESSIONAL DEVELOPMENT CENTER \$1,902,500.85 \$2,642,216.92 \$4 P30 RICHARDSON PREP - HVAC \$75,404.03 \$0.00 \$ P73 RICHARDSON PREP HS - Lunch Shelter \$117,112.97 \$0.00 P74 RILEY ES - Lunch Shelter \$211,657.47 \$0.00 P66 RIO VISTA ES - Fascia Board \$3,699.00 \$0.00 P10 SAN ANDREAS HS - Kitchen Remodel	258,476.99
P203 PACIFIC HS - Diesel Technology CTE \$7,252.00 \$1,369,623.10 \$1,869,623.10 P29 PACIFIC HS - HVAC \$26,965.88 \$0.00 \$26,965.88 P11 PACIFIC HS - Kitchen Remodel \$9,193.83 \$0.00 PACIFIC HS - Mod Savings \$408,782.04 \$327,660.38 \$7 P09 PALM ES - SMO Savings \$64,182.07 \$0.00 n/a PALM ES - SDC Savings \$0.00 \$22,944.00 \$ P201 PARENT RESOURCE CENTER \$0.00 \$2,425,625.69 \$2,4 P70 PROFESSIONAL DEVELOPMENT CENTER \$2,756,939.26 \$3,828,821.01 \$6,5 n/a PROGRAM CONTRACTS \$1,902,500.85 \$2,642,216.92 \$4 P30 RICHARDSON PREP - HVAC \$75,404.03 \$0.00 \$5 P73 RICHARDSON PREP HS - Lunch Shelter \$1174,112.97 \$0.00 \$2 P66 RIO VISTA ES - Fascia Board \$3,699.00 \$0.00 \$0 P67 ROOSEVELT ES - Fascia Board \$14,747.96 \$0.00 \$0 P60 SAN ANDREAS HS	\$18,243.27
P29 PACIFIC HS - HVAC \$26,965.88 \$0.00 \$26,965.88 P11 PACIFIC HS - Kitchen Remodel \$9,193.83 \$0.00 PACIFIC HS - Mod Savings \$408,782.04 \$327,660.38 \$7 P09 PALM AVENUE ES - Lunch Shelter \$64,182.07 \$0.00 n/a PALM ES - SDC Savings \$0.00 \$25,944.00 \$ P201 PARENT RESOURCE CENTER \$0.00 \$2,425,625.69 \$2,4 P70 PROFESSIONAL DEVELOPMENT CENTER \$2,756,939.26 \$3,828,821.01 \$6,9 n/a PROGRAM CONTRACTS \$1,902,500.85 \$2,642,216.92 \$4 P30 RICHARDSON PREP - HVAC \$75,404.03 \$0.00 \$ P73 RICHARDSON PREP HS - Lunch Shelter \$174,112.97 \$0.00 \$ P74 RILEY ES - Lunch Shelter \$211,657.47 \$0.00 \$ P66 RIO VISTA ES - Fascia Board \$3,699.00 \$0.00 P67 ROOSEVELT ES - Fascia Board \$3,699.00 \$0.00 P08 SAN ANDREAS HS - Mod Savings \$0.00 \$192,636.7	\$118,283.25
P11 PACIFIC HS - Kitchen Remodel \$9,193.83 \$0.00 PACIFIC HS - Mod Savings \$408,782.04 \$327,660.38 \$7 PO9 PALM AVENUE ES - Lunch Shelter \$64,182.07 \$0.00 n/a PALM ES - SDC Savings \$0.00 \$25,944.00 \$ P201 PARENT RESOURCE CENTER \$0.00 \$2,425,625.69 \$2,4 P70 PROFESSIONAL DEVELOPMENT CENTER \$2,756,939.26 \$3,828,821.01 \$6,5 n/a PROGRAM CONTRACTS \$1,902,500.85 \$2,642,216.92 \$4 P30 RICHARDSON PREP - HVAC \$75,404.03 \$0.00 \$ P73 RICHARDSON PREP HS - Lunch Shelter \$174,112.97 \$0.00 \$ P74 RILEY ES - Lunch Shelter \$211,657.47 \$0.00 \$ P66 RIO VISTA ES - Fascia Board \$3,699.00 \$0.00 P67 ROOSEVELT ES - Fascia Board \$3,699.00 \$0.00 P10 SAN ANDREAS HS - Mod Savings \$0.00 \$192,636.78 \$ P16 SAN BERNARDINO HS - 21st Century Classroom Other	,376,875.10
PACIFIC HS - Mod Savings \$408,782.04 \$327,660.38 \$7 PO9 PALM AVENUE ES - Lunch Shelter \$64,182.07 \$0.00 n/a PALM ES - SDC Savings \$0.00 \$25,944.00 \$ P201 PARENT RESOURCE CENTER \$0.00 \$2,425,625.69 \$2,4 P70 PROFESSIONAL DEVELOPMENT CENTER \$2,756,939.26 \$3,828,821.01 \$6,5 n/a PROGRAM CONTRACTS \$1,902,500.85 \$2,642,216.92 \$4 P30 RICHARDSON PREP - HVAC \$75,404.03 \$0.00 \$ P73 RICHARDSON PREP HS - Lunch Shelter \$174,112.97 \$0.00 P74 RILEY ES - Lunch Shelter \$211,657.47 \$0.00 \$ P66 RIO VISTA ES - Fascia Board \$3,699.00 \$0.00 \$ P67 ROOSEVELT ES - Fascia Board \$3,699.00 \$0.00 \$ P10 SAN ANDREAS HS - Kitchen Remodel \$14,747.96 \$0.00 \$ P16 SAN BERNARDINO HS - 21st Century Classroom Other \$24,094.73 \$0.00 \$ P222	\$9,193.83
PO9 PALM AVENUE ES - Lunch Shelter \$64,182.07 \$0.00 n/a PALM ES - SDC Savings \$0.00 \$25,944.00 \$ P201 PARENT RESOURCE CENTER \$0.00 \$2,425,625.69 \$2,4 P70 PROFESSIONAL DEVELOPMENT CENTER \$2,756,939.26 \$3,828,821.01 \$6,5 n/a PROGRAM CONTRACTS \$1,902,500.85 \$2,642,216.92 \$4 P30 RICHARDSON PREP - HVAC \$75,404.03 \$0.00 \$ P73 RICHARDSON PREP HS - Lunch Shelter \$174,112.97 \$0.00 \$ P74 RILEY ES - Lunch Shelter \$211,657.47 \$0.00 \$ P66 RIO VISTA ES - Fascia Board \$3,699.00 \$0.00 P67 ROOSEVELT ES - Fascia Board \$3,699.00 \$0.00 P10 SAN ANDREAS HS - Kitchen Remodel \$14,747.96 \$0.00 SAN ANDREAS HS - Mod Savings \$0.00 \$192,636.78 \$ P16 SAN BERNARDINO HS - 21st Century Classroom Other \$24,094.73 \$0.00 \$22,780.79 \$ P222 SAN BERNA	736,442.42
n/a PALM ES - SDC Savings \$0.00 \$25,944.00 \$2,942,025,625.69 \$2,425,625.69 \$2,425,625.69 \$2,425,625.69 \$2,425,625.69 \$2,425,625.69 \$2,425,625.69 \$2,425,625.69 \$2,425,625.69 \$2,425,625.69 \$2,425,625.69 \$2,425,625.69 \$2,425,625.69 \$2,425,625.69 \$2,642,216.92 \$4,635 \$2,642,216.92 \$4,635 \$4,747,00	\$64,182.07
P201 PARENT RESOURCE CENTER \$0.00 \$2,425,625.69 \$2,6 P70 PROFESSIONAL DEVELOPMENT CENTER \$2,756,939.26 \$3,828,821.01 \$6,5 n/a PROGRAM CONTRACTS \$1,902,500.85 \$2,642,216.92 \$4 P30 RICHARDSON PREP - HVAC \$75,404.03 \$0.00 \$ P73 RICHARDSON PREP HS - Lunch Shelter \$174,112.97 \$0.00 \$ P74 RILEY ES - Lunch Shelter \$211,657.47 \$0.00 \$ P66 RIO VISTA ES - Fascia Board \$3,699.00 \$0.00 \$ P67 ROOSEVELT ES - Fascia Board \$3,699.00 \$0.00 \$ P10 SAN ANDREAS HS - Kitchen Remodel \$14,747.96 \$0.00 \$ SAN ANDREAS HS - Mod Savings \$0.00 \$192,636.78 \$ P16 SAN BERNARDINO HS - 21st Century Classroom Other \$24,094.73 \$0.00 \$ P222 SAN BERNARDINO HS - Auditorium \$0.00 \$22,780.79 \$ P45 SAN BERNARDINO HS - Auditorium Upgrades \$511,827.92 \$116,456.99	525,944.00
P70 PROFESSIONAL DEVELOPMENT CENTER \$2,756,939.26 \$3,828,821.01 \$6,9 n/a PROGRAM CONTRACTS \$1,902,500.85 \$2,642,216.92 \$4 P30 RICHARDSON PREP - HVAC \$75,404.03 \$0.00 \$ P73 RICHARDSON PREP HS - Lunch Shelter \$174,112.97 \$0.00 \$ P74 RILEY ES - Lunch Shelter \$211,657.47 \$0.00 \$ P66 RIO VISTA ES - Fascia Board \$3,699.00 \$0.00 P67 ROOSEVELT ES - Fascia Board \$3,699.00 \$0.00 P10 SAN ANDREAS HS - Kitchen Remodel \$14,747.96 \$0.00 SAN ANDREAS HS - Mod Savings \$0.00 \$192,636.78 \$ P16 SAN BERNARDINO HS - 21st Century Classroom Other \$24,094.73 \$0.00 \$ P222 SAN BERNARDINO HS - Auditorium \$0.00 \$22,780.79 \$ P45 SAN BERNARDINO HS - Auditorium Upgrades \$511,827.92 \$116,456.99 \$	425,625.69
P30 RICHARDSON PREP - HVAC \$75,404.03 \$0.00 \$9.00 P73 RICHARDSON PREP HS - Lunch Shelter \$174,112.97 \$0.00 P74 RILEY ES - Lunch Shelter \$211,657.47 \$0.00 P66 RIO VISTA ES - Fascia Board \$3,699.00 \$0.00 P67 ROOSEVELT ES - Fascia Board \$3,699.00 \$0.00 P10 SAN ANDREAS HS - Kitchen Remodel \$14,747.96 \$0.00 SAN ANDREAS HS - Mod Savings \$0.00 \$192,636.78 \$ P16 SAN BERNARDINO HS - 21st Century Classroom Other \$24,094.73 \$0.00 \$2 P222 SAN BERNARDINO HS - Auditorium \$0.00 \$22,780.79 \$2 P45 SAN BERNARDINO HS - Auditorium Upgrades \$511,827.92 \$116,456.99 \$	585,760.27
P73 RICHARDSON PREP HS - Lunch Shelter \$174,112.97 \$0.00 P74 RILEY ES - Lunch Shelter \$211,657.47 \$0.00 P66 RIO VISTA ES - Fascia Board \$3,699.00 \$0.00 P67 ROOSEVELT ES - Fascia Board \$3,699.00 \$0.00 P10 SAN ANDREAS HS - Kitchen Remodel \$14,747.96 \$0.00 SAN ANDREAS HS - Mod Savings \$0.00 \$192,636.78 \$ P16 SAN BERNARDINO HS - 21st Century Classroom Other \$24,094.73 \$0.00 \$2 P222 SAN BERNARDINO HS - Auditorium \$0.00 \$22,780.79 \$2 P45 SAN BERNARDINO HS - Auditorium Upgrades \$511,827.92 \$116,456.99 \$,544,717.77
P74 RILEY ES - Lunch Shelter \$211,657.47 \$0.00 \$9.00 P66 RIO VISTA ES - Fascia Board \$3,699.00 \$0.00 P67 ROOSEVELT ES - Fascia Board \$3,699.00 \$0.00 P10 SAN ANDREAS HS - Kitchen Remodel \$14,747.96 \$0.00 SAN ANDREAS HS - Mod Savings \$0.00 \$192,636.78 \$ P16 SAN BERNARDINO HS - 21st Century Classroom Other \$24,094.73 \$0.00 \$22,780.79 \$ P222 SAN BERNARDINO HS - Auditorium \$0.00 \$22,780.79 \$ P45 SAN BERNARDINO HS - Auditorium Upgrades \$511,827.92 \$116,456.99 \$	75,404.03
P66 RIO VISTA ES - Fascia Board \$3,699.00 \$0.00 P67 ROOSEVELT ES - Fascia Board \$3,699.00 \$0.00 P10 SAN ANDREAS HS - Kitchen Remodel \$14,747.96 \$0.00 SAN ANDREAS HS - Mod Savings \$0.00 \$192,636.78 \$ P16 SAN BERNARDINO HS - 21st Century Classroom Other \$24,094.73 \$0.00 \$2 P222 SAN BERNARDINO HS - Auditorium \$0.00 \$22,780.79 \$ P45 SAN BERNARDINO HS - Auditorium Upgrades \$511,827.92 \$116,456.99 \$	\$174,112.97
P67 ROOSEVELT ES - Fascia Board \$3,699.00 \$0.00 P10 SAN ANDREAS HS - Kitchen Remodel \$14,747.96 \$0.00 SAN ANDREAS HS - Mod Savings \$0.00 \$192,636.78 \$ P16 SAN BERNARDINO HS - 21st Century Classroom Other \$24,094.73 \$0.00 \$22,780.79 \$ P222 SAN BERNARDINO HS - Auditorium \$0.00 \$22,780.79 \$ P45 SAN BERNARDINO HS - Auditorium Upgrades \$511,827.92 \$116,456.99 \$	\$211,657.47
P10 SAN ANDREAS HS - Kitchen Remodel \$14,747.96 \$0.00 SAN ANDREAS HS - Mod Savings \$0.00 \$192,636.78 \$ P16 SAN BERNARDINO HS - 21st Century Classroom Other \$24,094.73 \$0.00 \$ P222 SAN BERNARDINO HS - Auditorium \$0.00 \$22,780.79 \$ P45 SAN BERNARDINO HS - Auditorium Upgrades \$511,827.92 \$116,456.99 \$	\$3,699.00
SAN ANDREAS HS - Mod Savings \$0.00 \$192,636.78 \$ P16 SAN BERNARDINO HS - 21st Century Classroom Other \$24,094.73 \$0.00 \$ P222 SAN BERNARDINO HS - Auditorium \$0.00 \$22,780.79 \$ P45 SAN BERNARDINO HS - Auditorium Upgrades \$511,827.92 \$116,456.99 \$	\$3,699.00
P16 SAN BERNARDINO HS - 21st Century Classroom Other \$24,094.73 \$0.00 \$ P222 SAN BERNARDINO HS - Auditorium \$0.00 \$22,780.79 \$ P45 SAN BERNARDINO HS - Auditorium Upgrades \$511,827.92 \$116,456.99 \$	\$14,747.96
P222 SAN BERNARDINO HS - Auditorium \$0.00 \$22,780.79 \$ P45 SAN BERNARDINO HS - Auditorium Upgrades \$511,827.92 \$116,456.99 \$	192,636.78
P45 SAN BERNARDINO HS - Auditorium Upgrades \$511,827.92 \$116,456.99 \$	\$24,094.73 \$22,780.79
	628,284.91
1207 Of It BEILT WILDING TO Building 11 Hansformation	\$69,125.00
P32 SAN BERNARDINO HS - HVAC \$407.66 \$0.00	\$407.66
P22 SAN BERNARDINO HS - Kitchen Remodel \$782.70 \$0.00	\$782.70
P17 SAN BERNARDINO HS - Library Replacement \$15,164.18 \$0.00	\$15,164.18
	\$2,700.00
P76 SECURITY IMPROVEMENTS (19 Sites) \$108.38 \$693,797.44 \$6	693,905.82
	,996,031.13
. ,	\$6,000.00
	\$13,990.09
	\$61,095.74
P20 SERRANO MS - Kitchen Remodel \$50.00 \$0.00	\$50.00 ¢£4.70710
	\$54,797.19
	\$60,502.09 \$70,658.55
	\$266,111.98
· · · · · · · · · · · · · · · · · · ·	235,440.62
	606,458.06
	\$274,189.19
	\$260,102.11
	284,926.61
Other Projects Subtotals \$19,649,452.41 \$65,437,252.96 \$85,0	86,705.37
Grand Totals \$131,369,755.79 \$76,661,401.45 \$208,	071 1E7 24

Measure T:

2004 General Obligation Bond, Series A

On September 16, 2004, the San Bernardino City Unified School District issued the 2004 General Obligation Bonds, Series A, in the amount of \$44,999,497. The bonds will mature August 1, 2029, and yield interest rates of 2.0 to 5.0 percent. The bonds were issued to fund the construction, renovation, and repair of certain District facilities and the prepayment of the District's School Facility Bridge Funding Program.

2004 General Obligation Bonds, Series B

On May 3, 2006, the District issued \$67,999,967 of 2004 General Obligation Bonds, Series B. This was the second series of the authorized bonds to be issued under the measure as approved by voters. The bonds mature on August 1, 2030, with interest yields of 4.5 to 5.0 percent. Proceeds from the sale of the bonds are used to finance the construction, renovation and repair of certain school facilities.

2004 General Obligation Bonds, Series C

On March 1, 2007, the District issued \$9,997,217 of 2004 General Obligation Bonds as Series C. This was the third series of the authorized bonds to be issued under the measure as approved by voters. The bonds mature on August 1, 2031, with interest yields of 3.4 to 4.7 percent. Proceeds from the sale of the bonds are used to finance the construction, renovation and repair of school facilities.

2004 General Obligation Bonds, Series D

On March 17, 2011, the District issued \$11,525,419.10 of 2004 General Obligation Bonds as Series D. This was the fourth series of the authorized bonds to be issued under the measure as approved by voters. The bonds mature on August 1, 2042, with interest yields of 7.41 to 7.50 percent. Proceeds from the sale of the bonds are used to finance the construction, renovation and repair of certain school facilities.

2004 General Obligation Bonds, Series E

On March 17, 2011 the District issued \$5,477,434.00 of 2004 General Obligation Bonds as Series E. This was the fifth series of the authorized bonds to be issued under the measure as approved by voters. The bonds mature on August 1, 2035, with interest yields of 8.875 percent. Proceeds from the sale of the bonds are being held as capitalized interest for the Qualified School Construction Bonds (QSCB).

Measure N:

2012 General Obligation Bonds, Series A

On June 12, 2013 the San Bernardino City Unified School District issued the 2012 General Obligation Bonds, Series A, in the amount of \$30,150,000. The bonds will mature August 1, 2037, and yield interest rates of 2.0 to 5.0 percent. The bonds were issued to finance the repair, upgrading, acquisition, construction and equipping of certain District property and facilities.

2012 General Obligation Bonds, Series B

On June 12, 2013 the District issued the 2012 General Obligation Bonds, Series B, in the amount of \$12,515,000. The bonds will mature August 1, 2027, and yield interest rates of .99 to 4.66%. The bonds were issued to fund the District's regularly scheduled lease payments through and including August 1, 2018 with respect to the District's outstanding Taxable Certificates of Participation, 2011 Series A (Direct Subsidy Qualified School Construction Bonds.)

2012 General Obligation Bonds, Series C

On July 15, 2015 the District issued the 2012 General Obligation Bonds, Series C, in the amount of \$32,495,000. The bonds will mature August 1, 2041, and yield interest rates of 2.0 to 5.0 percent. The bonds were issued to finance the repair, upgrading, acquisition, construction and equipping of certain District property and facilities.

2012 General Obligation Bonds, Series D

On October 31, 2017 the District issued the 2012 General Obligation Bonds, Series D, in the amount of \$31,550,000. The bonds will mature August 1, 2042, and yield interest rates of 3.00% to 5.00% percent. The bonds were issued to finance the repair, upgrading, acquisition, construction and equipping of certain District property and facilities.

2012 General Obligation Bonds, Series E

On October 31, 2017 the District issued the 2012 General Obligation Bonds, Series E, in the amount of \$21,085,000. The bonds will mature August 1, 2042, and yield interest rates of 4.00% to 5.00% percent. Proceeds from the sale of the bonds are being held as capitalized interest for the Qualified School Construction Bonds (QSCB).

2012 General Obligation Bonds, Series E

On September 24, 2020 the District issued the 2012 General Obligation Bonds, Series F, in the amount of \$35,000,000. The bonds will mature August 1, 2044, and yield an interest rate of 3.00 percent. The bonds were issued to finance the repair, upgrading, acquisition, construction and equipping of certain District property and facilities.

Measure N: (cont.)

2012 General Obligation Bonds, Series G

On September 24, 2020 the District issued the 2012 General Obligation Bonds, Series G, in the amount of \$20,185,000. The bonds will mature August 1, 2037, and yield interest rates of 0.489 to 2.732 percent. The bonds were issued to pay certain lease payments of the District's outstanding Taxable Certificates of Participation, 2011 Series A (Direct Subsidy Qualified School Construction Bonds).

2018-2019 Audit Reports

In accordance with Proposition 39, a performance audit and financial audit was performed by the independent auditor firm of EideBailly, LLP. The performance audit confirmed that the San Bernardino City Unified School District has properly accounted for the expenditures of the funds held in the Bond Building Fund and that such expenditures were made on authorized bond projects. Further it was noted that the funds held in the Bond Building Fund and expended by the district were not expended for salaries of school administrators or other operating expenditures. An Internal control finding was identified, the condition was that Districts cash in Banks and Cash with Fiscal Agent in the building fund were overstated by a combined amount of \$584,805.00. There were no questioned costs associated with this condition. It appears this finding is in relation to "holding" accounts established to cover the administrative costs of prior issuance of G.O. bonds. Initially the establishment of the holding account was charged as a cost issuance instead of being recorded as holding account. A corrective action plan was recommended. The financial audit confirmed that the financial statements for fiscal year ending June 30, 2021, presented fairly in all material respects, the financial position and results of operations for the San Bernardino City Unified School District as of June 30, 2021, in conformity with accounting principles generally accepted in the United States of America.

California Constitution Statutary Requirements

On May 4, 2004, (Item 10.42) the Board of Education approved "Resolution of the Board of Education of the San Bernardino City Unified School District Establishing a Citizens' Bond Oversight Committee and Approving Form of Bylaws Thereof."

Section 3, Item 3.3 of the Citizens' Oversight Committee Bylaws:

- 3.3 Annual Report. The Committee shall present to the Board, in public session, an annual written report which shall include the following:
 - a. A statement indicating whether the District is in compliance with the requirements of Article XXIIA, Section 1(b)(3) of the California Constitution.
 - b. A summary of the Committee's proceedings and activities for the preceding year.

The text in the Article XIIIA of the California Constitution states:

- a. A requirement that the proceeds from the sale of the bonds be used only for the purposes specified in Article XIIIA, Section 1 (b) (3), and not for any other purpose, including teacher and administrator salaries and other school operating expenses.
- b. A list of the specific school facilities projects to be funded and certification that the school district board, community college board, or county office of education has evaluated safety, class size reduction, and information technology needs in developing that list.
- c. A requirement that the school district board, community college board, or county office of education conduct an annual, independent performance audit to ensure that the funds been expended only on the specific projects listed.

COC Statement of District Compliance

The Citizens' Oversight Committee, based on the review of the annual financial and performance audit report and information received at the COC meetings, finds:

• The San Bernardino City Unified School District is in compliance with the requirements of Article XIIIA, Section 1(b) (3) of the California Constitution

The Citizens' Oversight Committee members and officers wish to thank the San Bernardino City Unified School District Board, Superintendent and staff for their support and appreciate the opportunity to serve the taxpayers of the District and inform the public concerning the San Bernardino City Unified School District Measures N and T Bonds.

Kevin Gilbreth

Citizens' Oversight Committee Chair

Locations of Major Construction Projects



The Board of Education

Dr. Scott Wyatt - President

Mr. Danny Tillman - Vice President

Ms. Mayra Ceballos

Dr. Gwen Dowdy-Rodgers Dr. Barbara Flores

Ms. Abigail Rosales-Medina Dr. Margaret Hill

Superintendent

Mr. Harry "Doc" Ervin

District Facilities, M&O Administrators

Mr. Sam Precie, Administrator of Operations Mr. Thomas Pace, Director of Facilities, Planning & Development

Facilities Program Management Team

AECOM

Mr. Keith Kajiya, AECOM/URS Vice President

Published May 2022