Fiscal Year 2017 - 2018 Mid-Year Report



Facilities Management Department



Cajon HS



Cajon HS Performing Arts Building

On the Cover

Pacific HS Athletic Complex

CONTENTS




Program Cost	4	
Program Schedule	5	
Program Summary	6	
Program Funding	7	
Art Projects	8	
Athletic Complex Projects	9	
Energy Projects	10	
Modernization Projects	11	
Miscellaneous Projects	11	

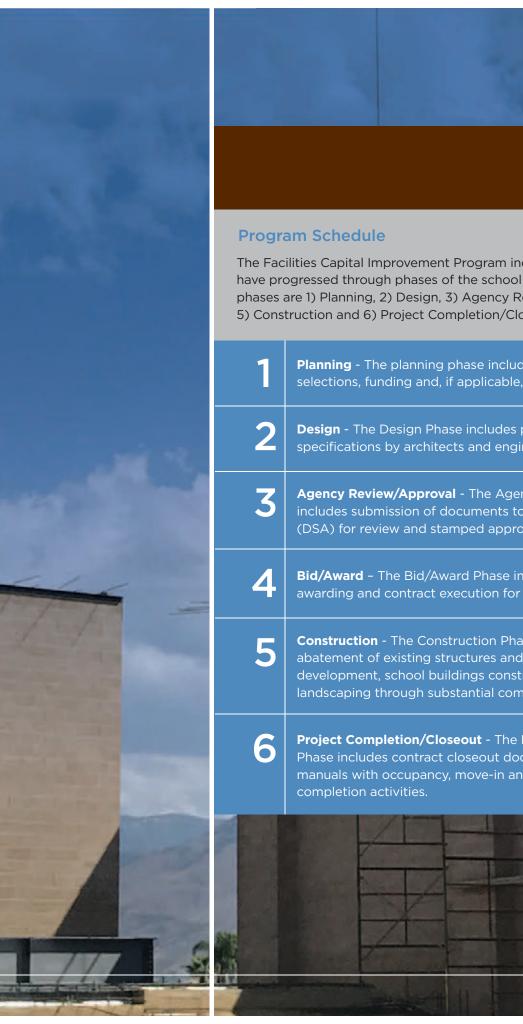
Program Costs

The total program cost estimate is a working budget for all capital costs for the projects in the Facilities Capital Improvement Program. The Facilities Capital Improvement Program cost estimate is valued at \$1.1 billion. This estimate is based on the number of projects, actual costs realized, established funding and cost escalation added over time. This cost is subject to change as a result of the financial status of the District and due to the availability of state and local funding. The number of projects may adjust if necessary as District needs evolve, projects are prioritized, and

funding becomes available. There are over 200 major capital improvement projects identified in the estimate based on repairs, modernizations and new school needs in the District.

A total of \$1.1 billion in funding has been received as of December 31, 2017, including funds from statewide bonds, local bonds, Qualified School Construction Bond (QSCB), interest, developer fees and development agreements.





The Facilities Capital Improvement Program includes over 200 projects which have progressed through phases of the school construction process. These phases are 1) Planning, 2) Design, 3) Agency Review/Approval, 4) Bid/Award, 5) Construction and 6) Project Completion/Closeout.

- **Planning** The planning phase includes project definition, consultant selections, funding and, if applicable, site selection.
- **Design** The Design Phase includes preparation of plans and specifications by architects and engineers.
- **Agency Review/Approval** The Agency Review/Approval Phase includes submission of documents to Division of the State Architect (DSA) for review and stamped approval.
- **Bid/Award** The Bid/Award Phase includes advertising, bidding, awarding and contract execution for the construction contractors.
- **Construction** The Construction Phase includes demolition and abatement of existing structures and/or equipment, on- and off-site development, school buildings construction, interior finishes and landscaping through substantial completion.
- **Project Completion/Closeout** The Project Completion/Closeout Phase includes contract closeout documents such as equipment manuals with occupancy, move-in and the filing of notice of

Indian Springs HS

Program Accomplishments and Activities

This Mid-Year Report provides an overview of the District's Facilities Capital Improvement Program (FCIP) activities and accomplishments during the July 2017-December 2017 period. Program accomplishments within the past six months are highlighted below.

Projects In Design:

• BOE Renovation

Modernization

Solar PV Projects

• San Bernardino HS Auditorium

Program Accomplishments July 2017 - December 2017

Construction:

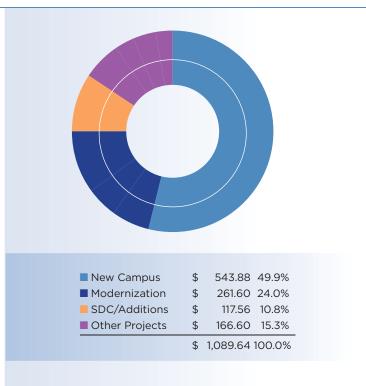
- On-going construction at
- o Indian Springs HS Performing Arts Center
- Started construction at

• Indian Springs HS - Canopy Repair o Arroyo Valley HS & Indian Springs HS Fencing • Richardson Prep - HVAC o Security System Upgrades at 22 Sites • Classroom G2 @ San Andreas HS Completed construction at **Community and Business Outreach** o Arroyo Valley HS Athletic Complex Upgrades • COC Bus Tour o Cajon HS Athletic Complex Upgrades Maintained Facilities Local Business o Cajon HS Theatre Renovation Outreach Program (LBOP) o Chavez MS Portable Installation • Maintained Facilities Website o North Park ES Modernization - Phase I sbcusdfacilities.com o Muscoy ES Administration/Library **Building Modifications** o Pacific HS Athletic Complex Upgrades o Proposition 39 EEP 1&2 o San Bernardino HS Athletic Complex Upgrades o SEEP Lighting Upgrade at 11 Sites Indian Springs HS

PROGRAM FUNDING

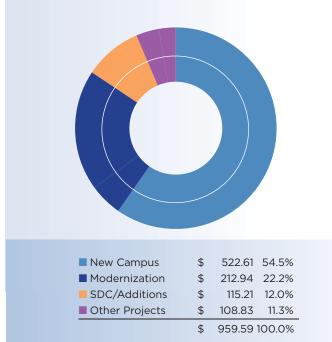
Total Project Cost Estimate

The Facilities Capital Improvement Program cost estimate is valued at \$1.1 billion. The distribution of the total program cost estimate according to project type is illustrated in the chart to the right. The project estimates typically include two types of costs soft and hard costs. Soft costs are for indirect costs to support the construction process and include costs for planning and design services, permits and agency fees, inspection services, construction managers, and program management. New construction projects may also require acquisition of land, in which case the costs to purchase land, relocate tenants or owners, environmental clearing and agency approvals are also added to the soft costs. Hard costs are direct costs for construction including labor for the trade contractors, building materials and equipment. The Program Management Team updates the total program cost estimate based on actual bids received for construction, contracts awarded for consultants and a trend of fees and other costs for each project.



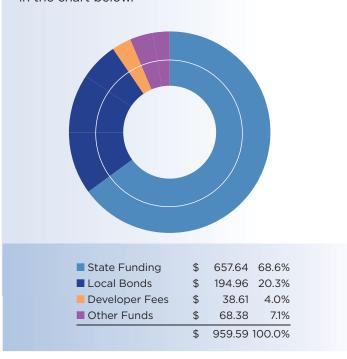
Expenditures by Project Type

Expenditures as of December 31, 2017 total \$959.59 million for the over 200 capital projects in the Facilities Capital Improvement Program. Distribution of the expenditures against the project types is illustrated in the chart below.

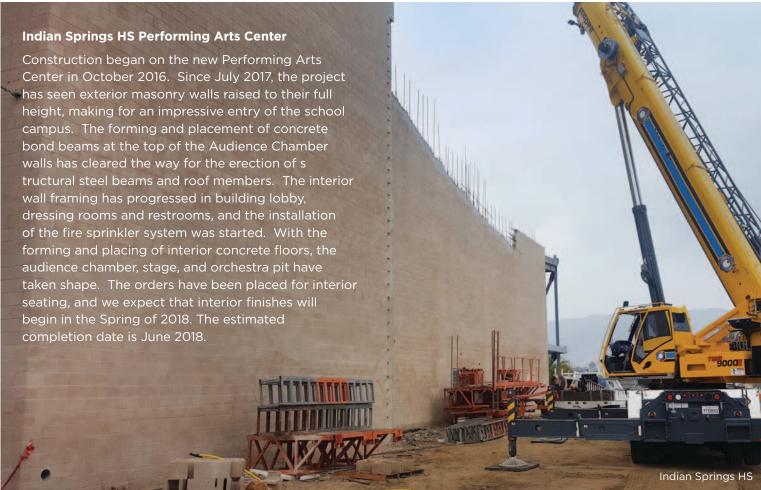


Expenditures by Funding Source

The \$959.59 million of expenditures as of December 31, 2017 have been funded by state and local bonds, developer fees and other funds. Distribution of the expenditures against these funding sources is illustrated in the chart below.














8 - 100

MODERNIZATION PROJECTS








Smart Solar PV Projects

o Vendor selection for the upcoming Smart Solar PV Projects was previously completed and plans are now in design for canopy style systems at 10 District campuses.





MISCELLANEOUS PROJECTS



BOE Upgrades

o Plans to remodel the Board of Education Building were completed. A selection of a Construction Manager was awarded in September 2017. The move management began in November 2017 for relocation of staff during construction. Demolition is scheduled to begin in March 2018.

Muscoy ES Administration/Library Building Modifications

o The construction was completed in October 2017 for the modification of the Administration and Library Buildings at Muscoy Elementary School.



The Board of Education

Mrs. Abigail Medina, President

Mrs. Gwendolyn Rodgers, Vice President

Dr. Barbara Flores Mr. Michael J. Gallo Dr. Margaret Hill Mr. Danny Tillman Dr. Scott Wyatt

Superintendent

Dr. Dale Marsden

District Facilities Administrators

Joe Aceto, Administrator of Operations Thomas Pace, Director Facilities

Facilities Program Management Team

AECOM

Keith Kajiya, AECOM/URS Vice President

Published March 2018